

US History Interactive, World History Interactive, Magruder's American Government Interactive, Economics Digital Path—Get Started on Savvas Realize™

Digital Path—Get Started on Savvas Realize[™]

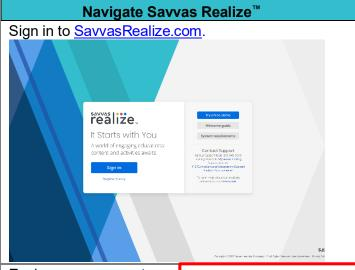
Directions: Not sure how to access the digital resources for your program? Follow the path to learn how!











Click to Discover

Click Sign In.


My username is______(Store your password in a secure location.)

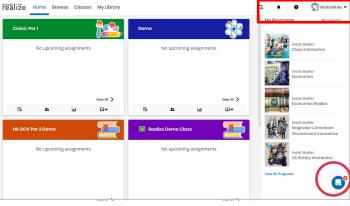
Note these helpful resources:

- Getting Started
- System Requirements
- Contact Support Tech

Support: 800-234-5832

Explore your account.





This is the Savvas Realize Home screen.

- Your name and icon in the upper-right corner provides access to settings, announcements, and the Sign Out option.
- The **magnifying glass** icon allows you to quickly search for content.
- The bell icon alerts you to any notifications
- The question mark icon links to Training and Help.
- The Conversation icon on the bottom right provides program/platform messages and tips.

You can access all of your digital program content on the far right under **My Programs**. Simply click your program title to access lessons, assignable content, assessments, and student and teacher eText.

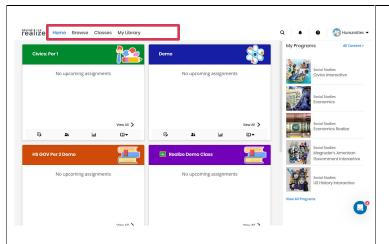
Once you have at least one class, you will see a class card in the main section of your home screen. The card provides information on recent assignments, including how many students have completed them, any new comments and the due date.

realize. Home Browse Classes	My Library					Q	•		. (
Civics: Per 1		Demo				My P	rogram	All Content >	(
No upcoming assignments			No upcoming	assignments				Social Studies Civics Interactive	
						S Park		Social Studies Economics	
©, žt. Lai	View All >	e,	h	ы	View All >			Social Studies Economics Realize	
HS GOV Per 2 Demo		Real	lize Demo Clas	s				Social Studies Magruder's American Government Interactive	
No upcoming assignments			No upcoming	assignments		0		Social Studies US History Interactive	
						View A	All Program	·	•



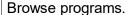
SAVVAS

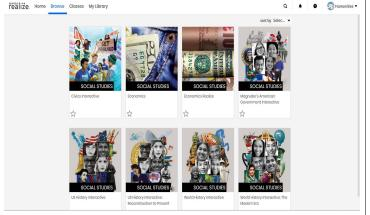
US History Interactive, World History Interactive, Magruder's American Government Interactive, Economics
Digital Path—Get Started on Savvas Realize™



Click the tabs at the top to navigate to the following:

- **Browse**: Browse the main programs and supplemental Activity Pack options.
- Classes: Add a class or students, view assignments, access data and groups, add discussion prompts and change settings.
- My Library: Access your personal library containing custom content, links, attachments, essay prompts, and custom

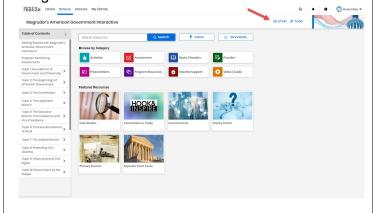




Click **Browse** to access all of your subscribed programs.

Click your program to access all of your program's digital content including topic and lesson assignments, assessment and quizzes, student and teacher eTexts and digital Teacher Resources.

Navigate to the Realize Reader eText.



Click the **eText icon** option at the top of the page and select the Teacher Edition eText.

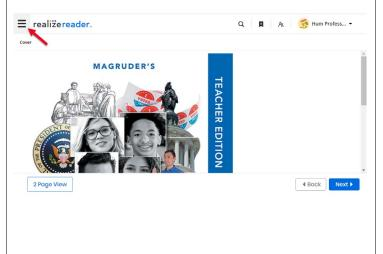


Click **Open in new window** to display the eText in a new browser window.

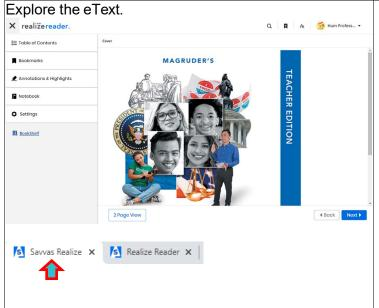


SAVVAS

US History Interactive, World History Interactive, Magruder's American Government Interactive, Economics
Digital Path—Get Started on Savvas Realize™



At the top, click the three bars to see the **menu** and navigational pane.



Use the Bookmark feature on the eText navigational pane to bookmark important pages within eText, including the materials in the Front Matter section.

Explore the various features within the eText toolbar. Use the space below to take notes.

Note: You can toggle between the Realize Reader eText tab, the Savvas Realize tab in your browser. Click the **Savvas Realize** tab, click **Exit**, then select **Table of Contents** to return to the Table of Contents.





US History Interactive, World History Interactive, Magruder's American Government Interactive, Economics Digital Path—Get Started on Savvas Realize™

Explore the Getting Started Folder Under the table of Contents, click the **Getting** Explore the **Getting Started** folder **Started** folder and explore the resources for the following categories: How to Use This Program **US**History **Differentiated Instruction Overview Professional Development** Getting Started with US History Interactive Discover suggestions for implementing US History Interactive into your US History classroom with self-paced training courses, professional development videos, information about the program, and more Categories: How to Use this Program, Differentiated Instruction Overview, Professional Development, Authors How to Use this Program After the training session, please take some time within each lesson.

to explore these PD resources in depth. Also, be sure to check out the leveled lesson summaries

© 2024 Google Inc. All rights reserved. Google Expeditions™ is a trademark of Google Inc.

NOTE: To explore other features on Savvas Realize, visit the other Digital Paths on My Savvas Training. Click the Savvas Realize question mark icon link at the top, right-hand side of the page for additional training and help.